BUSINESS BUILDER ROUND 1 STATISTICS BY STATE

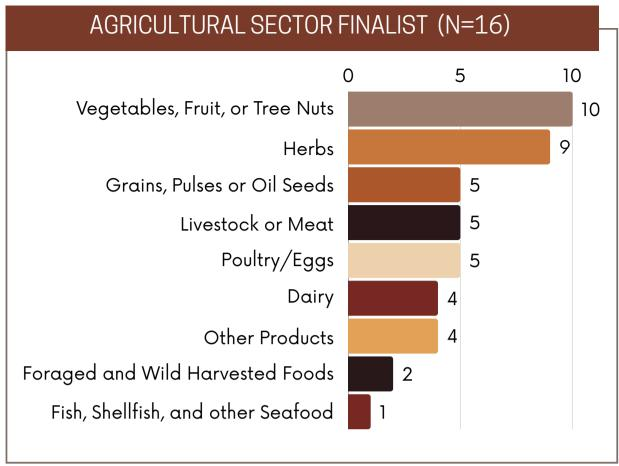
NEBRASKA

	Total (n =104)	Finalist (n=16)
Total Requested	\$ 4,654,010.03	\$ 659,890.00
Average Requested	\$ 44,750.10	\$ 41,243.13
Request Range	\$ 11,414.00- \$ 103,750	\$ 11,414.00- \$ 50,000.00

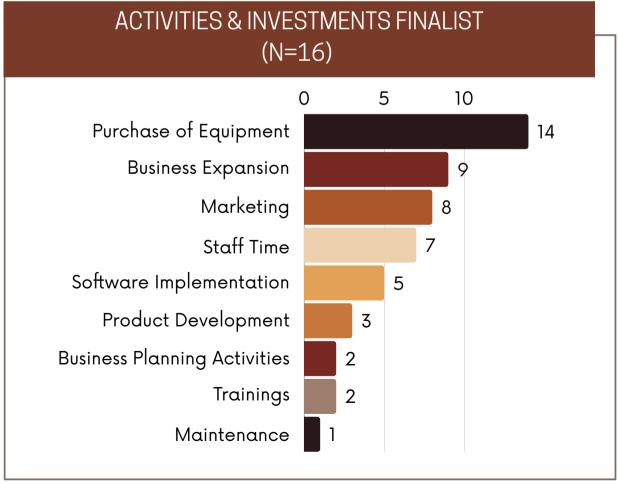
FINALIST BUSINESSES:

- · Artemis Natural Healing, LLC, Byron, Thayer County
- Busy Bees Garden, Culbertson, Hitchcock County
- Clyde's Sweet Treats & Souvenirs, Ogallala, Keith County
- City Sprouts, Omaha, Douglas County
- D&D Beef LLC, Herman, Washington County
- Food4Hope of Nebraska, Inc, Beatrice, Gage County
- Inspire Me, Rosa, LLC, Omaha, Douglas County
- LivFarms, Inc, Exeter, York County
- No More Empty Pots, Omaha, Douglas County
- Robinette Farms LLC, Martell, Lancaster County
- Saddle Creek Corridor Neighborhood Association, Omaha, Douglas County
- Sonpower Industries LLC, Ord, Valley County
- Upstream Angus LLC, Albion, Boone County
- West End Farm LLC, Plymouth, Jefferson County
- · Whispering Roots Inc, Omaha, Douglas County

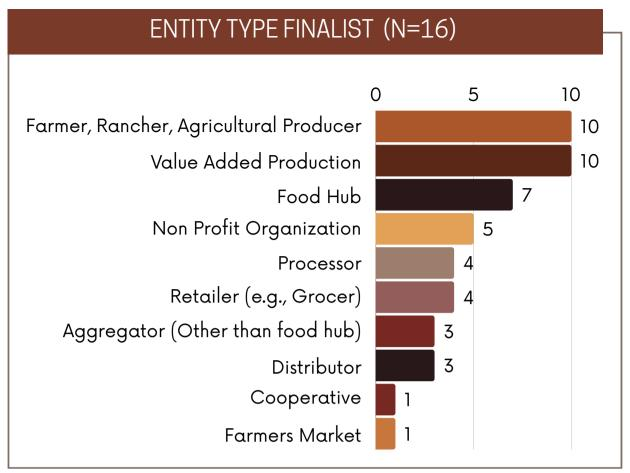




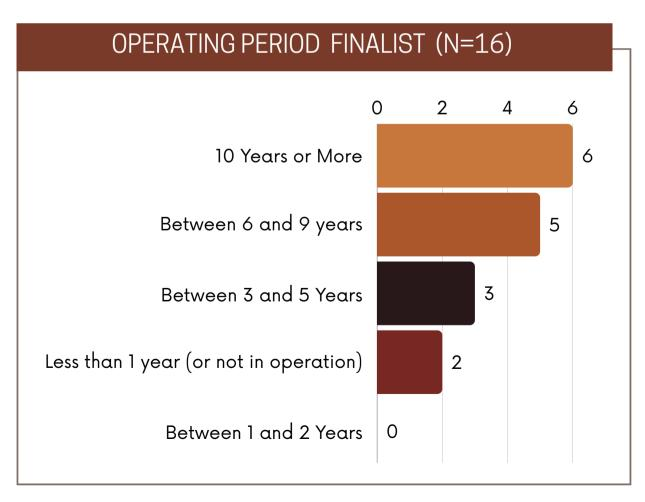
*applicants were able to select all agricultural sectors that apply to their business



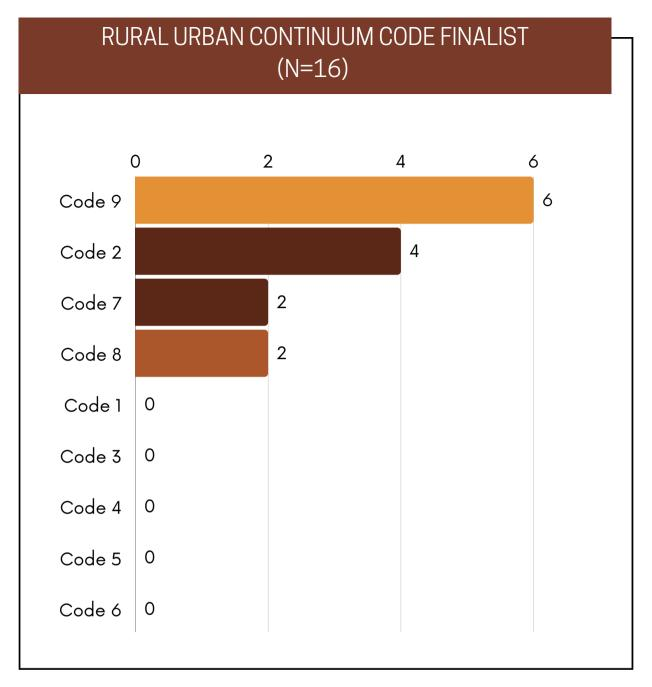
^{*}applicants were able to select all activities and investments that apply to their business



^{*}applicants were able to select all entity types that apply to their business



RACE & ETHNICITY FINALIST (N=16) White 81.2% Black or African American 12.5% Middle Eastern or North African 6.3%



KEY:

- 1. Metro Counties in metro areas of 1 million population or more
- 2. Metro Counties in metro areas of 250,000 to 1 million population
- 3. Metro Counties in metro areas of fewer than 250,000 population
- 4. Nonmetro Urban population of 20,000 or more, adjacent to a metro area
- 5. Nonmetro Urban population of 20,000 or more, not adjacent to a metro area
- 6. Nonmetro Nonmetro Urban population of 5,000 to 20,000, adjacent to a metro area
- 7. Nonmetro Nonmetro Urban population of 5,000 to 20,000, not adjacent to a metro area
- 8. Nonmetro Urban population of 5,000 to 20,000, adjacent to a metro area
- 9. Nonmetro Urban population of fewer than 5,000, not adjacent to a metro area
- *applicants can be from the same county so the total will not equal the population (n=)

The Rural-Urban Continuum Codes distinguish U.S. metropolitan (metro) counties by the population size of their metro area, and nonmetropolitan (nonmetro) counties by their degree of urbanization and adjacency to a metro area. The graph above shows these codes. The X-axis shows the RUCC code number, and the Y-axis indicates the number of applicants.